

A*List

Flying English

High Intermediate

4

Contents

Uı	nit 1
	I Want to Be a Vet ····· 8
	Pattern Drill Job Expressions
	Speech Presentation: My Dream Job

Uı	nit 3	
	How Can I Get There? 20	
	Pattern Drill Expressions for Asking and Giving Directions	
	Speech Presentation: Guess Where I Am	

r Vacation ··	• • • • • • • • • • • • •	• • • • • • • • • • • • • • • • • • • •	2	26
rill ould, should not, m	ay			
: A Safe Summer Va	cation			
: A	Safe Summer Va	Safe Summer Vacation	Safe Summer Vacation	Safe Summer Vacation


Past and Present 32 Pattern Drill Past Tense: used to Speech Presentation: Past Me and Present Me

4/N I Want to Be a Vet


Listen to the dialog.











Listen and repeat the words. Now, repeat the dialog.















grow up

vet (veterinarian)

scientist

invent

past



Practice the conversations with your friend.



Conversation 1

- What do you want to be when you grow up?
- I want to be a vet. I can take care of animals.

1.



singer / sing beautiful songs



chef/ cook delicious food

3.



soccer player / help my team win the World Cup

Conversation 2

- What do you want to be in the future?
- I want to be a scientist to invent a time machine.

1.



doctor/ cure sick people

2.



teacher / teach students

3.



police officer / keep our town safe



Play a role with your friend.







What do you want to be in the future? Julie:

Martin: I want to be a 1 firefighter.

I can 2 put out fires and save people.

Wow. I'm sure you'll be a great Julie:

1 firefighter.

Martin: Thanks. What about you?

I want to be a(n) 3 nurse to 4 take Julie:

care of sick people.

Martin: That sounds great.



- 1 pianist
- play the piano every day
- 3 artist
- 4 draw beautiful pictures



- 1 pilot
- 2 fly planes
- writer
- write funny stories

rt.

Interview your friends and complete the chart.



Question		
Friend	1	2
Name:		

SPEECH NOTE

What is your dream job? Imagine yourself to be famous in the future. Draw your future self and complete the magazine cover.



Complete the script and give a speech about your dream job.

	My Dream Job
Intro	Hello, everyone. I'm I'm going to tell you about my future dream.
Body	When I grow up, I want to be a(n) It is a very interesting job to me because I can
Closing	I believe that my future is not just a dream. I will try my best to be a(n) Thank you.

REVIEW Units 1-5

A. Choose the best word(s) to complete each sentence.

wear cure fishing down across from

- 1. I want to be a doctor to _____ sick people.
- 2. The swimming pool is ______ the clock tower.
- **3.** Go _____ this street and turn right.
- **4.** You should _____ a helmet when you ride a bike.
- **5.** I used to go _____ a lot with my parents.

B. Match each question with the best answer.

- **1.** Where can I find a restroom? •
- 2. You are tired, aren't you?
- **3.** Do you know where the mall is?
- **4.** What do you want to be in the future?
- **5.** What should we do when it's rainy?

- o a. The mall is next to the park.
- **b.** We should take an umbrella.
- o c. I want to be a firefighter.
- o d. Yes, but I'm okay.
- o e. Go straight and turn right.

C. Look at the picture and circle the best sentence.

1.



- (a) You should apply sunscreen.
- **(b)** You should take an umbrella with you.
- (c) You should not play video games too long.

2.



- (a) I used to hate vegetables.
- (b) I used to fall asleep on my grandma's back.
- (c) I used to live in a big city.

3.



- (a) The clock tower is across from the theater.
- **(b)** The clock tower is next to the theater.
- (c) The clock tower is in front of the theater.

4.



- (a) Go down this street.
- **(b)** Go one block and turn right at the corner.
- (c) Go two blocks and turn left at the corner.

D. Listen and circle the best answer.



- (a) It's behind the clock tower. 1.
 - **(b)** Why don't we go to the park?
 - (c) The park is next to the mall.
- 3. (a) Yes, she does.
 - **(b)** Yes, it was. I liked it.
 - (c) No, I'm not tired.

- (a) Yes, it's a hot summer. 2.
 - **(b)** You may get sunburned.
 - (c) Okay, thank you for your advice.
- (a) Excuse me. 4.
 - **(b)** Cross the bridge and turn left.
 - (c) Are you with me?


E. Listen and check the correct picture.




1.

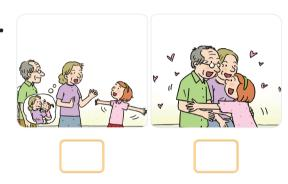


2.



3.





F. Listen and complete the dialogs.



- 1. A: What do you want to be when you _____?
 - **B:** I want to be a ______ to _____ my favorite food.
- 2. A: Excuse me. Where can I find the _____?
 - **B:** Go _____ and turn right at the corner.
- 3. A: You should _____ an umbrella with you, or you may _____ in the rain.
 - **B:** Okay, I'll ______ that _____.
- **4. A:** You like to go fishing, _____?
 - **B:** Yes, _____.

G. Look at the picture and complete the story.

turns right	next to	changed	across from	left	used to
Post Office and a second and a	Julie's The bi Julie is When goes s It has	us stop is 2 going to the she 3 traight, it's on a lot of beautif	her • ful clothes and sh _ be a doctor's of	the _ at the oes.	mailbox.

H. Read the dialog and answer the questions.

Julie:	What do you want to be in the future?
Martin:	I want to be a police officer to keep our town safe.
	What about you, Julie?
Julie:	I want to be the most respected pianist in the future.
Martin:	So, you're taking piano lessons every day, aren't you?

Julie: Yes, I am.

 What are Julie and Martin talking ab 	out?
--	------

→ They ______.

2. Why is Julie taking a piano lesson every day?

→ Because _____

Flying English is a four-level listening and speaking program for learners. The series helps students learn useful expressions and words to express their thoughts and opinions fluently. Through this series, learners will build effective communication skills through various topics based on real-life situations.

Components

- * Student Book
- * Workbook
- * Word Book

* Tap & Learn (Free online media)



Online Resources

- * Answer Keys
- * MP3 Files
- * Unit/Midterm/Final Tests
- * Worksheets

- * Vocabulary List
- * PowerPoint Resources
- * Lesson Plans
- * Syllabus

www.pnlacademy.co.kr

Flying English Starter

1, 2, 3, 4, 5, 6

Flying English Primary

1, 2, 3, 4, 5, 6

Flying English Intermediate

1, 2, 3, 4, 5, 6

Flying English High Intermediate













